Deltaweld 500 Systems

MIG Welding Systems



Quick Specs

Heavy Industrial Manufacturing

General manufacturing General fabrication Structural steel fabrication Transportation Sheet metal fabrication Light-gauge tube and sheet

Processes

MIG (GMAW-P)
Flux-cored (FCAW)
Accu-Pulse® MIG (GMAW-P)
(with Intellx™ Pro and Intellx™ Elite feeders)
Air carbon arc (CAC-A)
Rated: 3/8-inch carbons

Auxiliary Power 115 V standard

Input Power

208/230/460 V or 575 V, 3-phase, 60 Hz

Rated Output

500 A at 100% duty cycle

Output Range 30-650 A, 10-44 V

The standard in manufacturing for welders of all skill levels, with Intellx[™] wire feeder options that deliver application specific benefits.

Dedicated wire feeder options

- Intellx feeder Arc control allows welders to produce better welds with minimal parameter adjustments.
- Intellx Pro feeder Adds Accu-Pulse®, EZ-Set, steel weld programs, and memory buttons.
- Intellx Elite feeder Adds stainless and aluminum, more control and intuitive display with on-demand graphics.

Easy to use

EZ-Set simplifies parameter setup based on material thickness, removing complexity.



Pulse capable

Accu-Pulse offers a more forgiving arc and compensates for variations in operator technique, providing a wider operating window.

Ready to weld

Reduce the time and hassle of setting up welding systems. Make your move to a weld-ready Deltaweld MIGRunner*.

Insight

Optional Welding Intelligence™ weld monitoring system. Get more done, produce higher-quality welds and control costs. See page 5 for more information.











Deltaweld 500 MIGRunner™ with Intellx™ Elite feeder shown.



Power source is warrantied for three years, parts and labor.

Original main power rectifier parts are warrantied for five years.

Gun warrantied for 90 days, parts and labor.



Miller Electric Mfg. LLC

An ITW Welding Company 1635 West Spencer Street P.O. Box 1079 Appleton, WI 54912-1079 USA

Equipment Sales US and Canada

Phone: 866-931-9730 FAX: 800-637-2315

International Phone: 920-735-4554 International FAX: 920-735-4125







Deltaweld 500 Features



Quality-engineered cable management protects your connections to keep you productive.



Deltaweld 500 with Insight Core™

Dedicated constant-current gouge mode, rated for up to 3/8-inch carbons.

Wind Tunnel Technology™. Internal air flow that protects electrical components and PC boards from dirt, dust, debris — greatly improving reliability.

Fan-On-Demand™ operates only when needed reducing noise, power consumption, and the amount of airborne contaminants pulled through the machine.



ArcConnect™ is a next generation communication that utilizes high speed signals to improve weld performance and allow point-of-use controls to be located at the feeder.

Backwards compatibility. Models are available with both ArcConnect and the standard Miller® 14-pin for use with older Miller® wire feeders.



Deltaweld 500 with meters, 14-pin receptacle and Insight Core™



Standard 115-volt auxiliary power provides 15 amps of circuit-breaker-protected power.



Intellx[™] Feeder Features



Balanced-pressure drive-roll design and tensioners feed wire in its truest and straightest form for consistent feedability, resulting in better welding performance.

Accu-Mate™ connection aligns the gun perfectly in the drive-roll carrier — preventing the gun from being pulled loose and providing consistent wire feeding.

Drive rolls and guides are common with other Miller® industrial feeders (use existing, not new parts).

Inlet guide and intermediate guide installation is toolless.

Rotatable drive assembly allows operator to rotate the drive, eliminating severe bends in the wire feed path. This extends gun-liner life and aids in feeding difficult wires.



Single-wire feeder swivels for convenience and function, eliminating wear on gun and liner assembly. It moves with the MIG gun, allowing operator to see the front of the feeder and which parameters are selected.



Intellx Pro single-wire feeder

Memory buttons for quick program recall

Display and controls for volts/arc length, wire feed speed, and EZ-Set (if selected)

Arc control to fine tune the welding arc

LCD setup screen for easy selection of welding processes

Jog and purge button

Trigger hold, trigger select, preflow and postflow buttons



Intellx Elite single-wire feeder

Soft keys to easily navigate menus

Full-color LCD screen to simplify the setup and operation of a fully featured feeder

Arc control to fine tune welding arc

Memory buttons for quick program recall

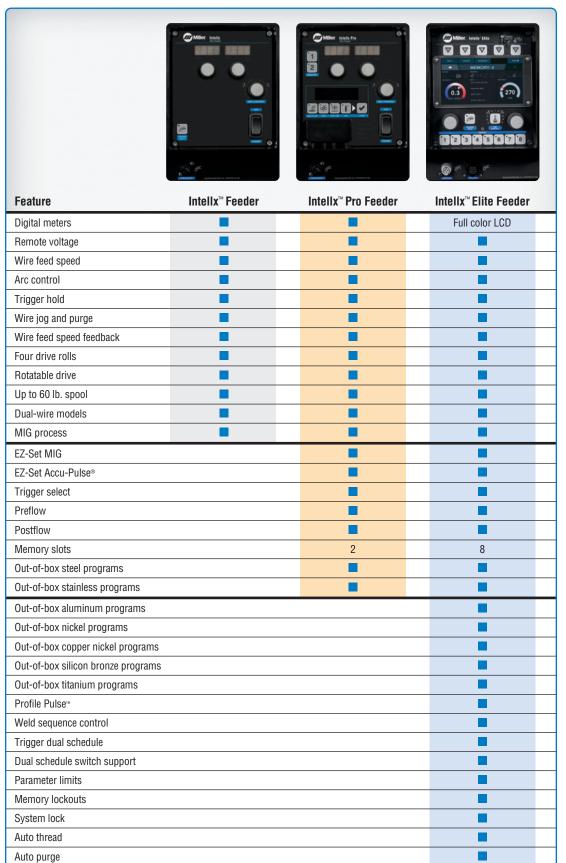
Trigger connections for standard MIG gun and XR-Aluma-Pro™ Plus and XR™-Pistol Plus push-pull guns



Dual-wire models allow two different wire types to be available on one feeder, avoiding downtime from changing spools and drive rolls.



Intellx Feeders Comparison



Processes include:

- MIG
- EZ-Set MIG (Intellx Pro and Intellx Elite)
- EZ-Set Accu-Pulse (Intellx Pro and Intellx Elite)



Intellx Pro and Intellx Elite feeder programs include:

- · Different wire sizes
- · Different gas types
- Flux-cored
- Metal-cored
- Steel
- · Stainless steel

Additional Intellx Elite feeder programs include:

- Aluminum
- Nickel
- Copper nickel
- Silicon bronze
- Titanium



Deltaweld® 500 System Processes

Take the performance of each process to the highest level

Accu-Pulse®

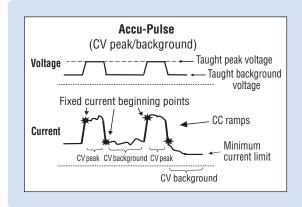
- More forgiving arc compensates for variations in operator technique
- Most adaptive arc on 16 gauge (1.6 mm) and thicker
- · Designed for all weld positions





Best For	Standard Spray	Accu-Pulse	Short Circuit
Deposition	A	A	D
Gap filling	D	В	A
Low heat input	D	В	A
Out-of-position welds		A	В
Low spatter	A	A	С
Thick metals	A	A	D
Thin metals		В	A
Increased travel speed	A	A	В
	нот 📉		COLD

Ratings A, B, C, and D are relative values. An "A" rating indicates a best fit between your performance needs and process. A "blank" rating indicates that the process is not recommended for that application.



The Accu-Pulse process allows for precise control of the pulse arc. Accu-Pulse provides optimum molten puddle control and has power to increase wire feed speeds and deposition 20 to 25 percent in many applications. In most cases, slightly different ratios of gas mixtures will perform well using a similar program and adjusting arc length or the appropriate arc control for the selected process. Contact Miller for more information on less common materials and gas combinations.

Insight Welding Intelligence": The Total Welding Data Solution

With an Insight weld monitoring system you can get more done, produce higher-quality welds and control costs. Learn more at MillerWelds.com/insight

Insight Core is an easy-to-use welding information solution that gives visibility into your operation so you can improve productivity.

- Measure welding productivity. See each welder's arc-on time to set baselines, plan improvements and measure goals.
- View easy-to-understand reports.
 Dashboards show trends and develop reports. Compare welders, cells and plants.
- Identify welding costs. Make improvements to reduce expenses.
- Easily install and use. Just connect it to the internet. View secure data on any web-connected device anywhere.





Deltaweld 500 with Insight Core shown. See page 12 for a complete list of models with Insight Core.



Deltaweld 500 Specifications (Subject to change without notice.)







Mode	Amp/Volt Ranges	Rated Output		Input at 230 V		. /	60 Hz, 3-Phas KVA	e KW	Dimensions (Includes lift eye)	Net Weight
MIG	10-44 V	500 A at 39 VDC, 100% duty cycle	64.2	58.1	30.4	24.8	24.2 (24.7*)	21.7 (21.7*)	H: 22.36 in. (568 mm)	145 lb.
(GMAW)		575 A at 42.75 VDC, 60% duty cycle	80.2	73.5	38.0	30.4	30.3 (30.2*)	27.2 (27.2*)	W: 15.35 in. (390 mm)	(65.8 kg)
		650 A at 44 VDC, 25% duty cycle	94.2	84.9	43.9	34.9	35.0 (34.8*)	31.6 (31.7*)	D: 31.65 in. (804 mm)	
Gouge	30-650 A	500 A at 40 VDC, 100% duty cycle	65.4	59.6	31.1	25.3	24.8 (25.2*)	22.2 (22.3*)		
(CAC-A)		575 A at 43 VDC, 60% duty cycle	81.0	73.5	38.0	30.3	30.2 (30.1*)	27.3 (27.4*)		
		650 A at 44 VDC, 25% duty cycle	94.2	84.9	43.9	34.9	35.0 (34.8*)	31.6 (31.7*)		

^{*}KVA and KW for 575-volt model.



Certified by Canadian Standards Association to both the Canadian and U.S. Standards.

Intellx[™] Feeder Specifications (Subject to change without notice.)

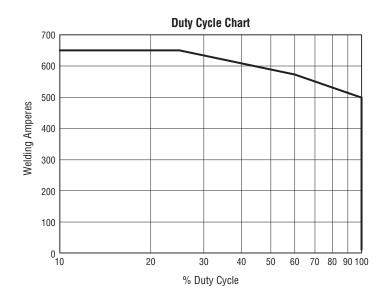




Input Power	Welding Power Source	Input Welding Circuit Rating	Wire Feed Speed	Wire Diameter Capacity	Maximum Spool Size Capacity	Dimensions	Net Weight
50 VDC	Deltaweld 350 or 500	600 A at 113 VDC, 60% duty cycle	50–780 ipm (1.3–19.8 m/min.)	.023-5/64 in. (0.6-2.0 mm) Elite model only: Aluminum: .035-1/16 in. (0.9-1.6 mm)	18 in. (457 mm) 60 lb. (27 kg)	Single-wire: H: 16.25 in. (413 mm) W: 12.38 in. (314 mm) D: 27.88 in. (708 mm) Dual-wire: H: 14 in. (356 mm) W: 18 in. (457 mm) D: 34.5 in. (876 mm)	Single-wire: 44.8 lb. (20.3 kg) Dual-wire: 77 lb. (34.9 kg)

Certified by Canadian Standards Association to both the Canadian and U.S. Standards.

Deltaweld® 500 Performance Data





Deltaweld® 500 MIGRunner™ Packages



MIGRunner™ Packages with Intellx™ Feeder

951814 Deltaweld 500 MIGRunner with single-wire Intellx **951819** Deltaweld 500 MIGRunner with dual-wire Intellx

Packages include:

- Deltaweld power source (907785) with factory-installed running gear with cable holder, gun holders and chains for gas cylinders
- Intellx single- **OR** dual-wire feeder
- 15 ft. (4.6 m) Bernard® BTB Gun 400 A (two with dual-wire feeder) with Centerfire™ consumables
- Cart accessory kit for single- or dual-wire feeders consisting of flowmeter regulator with 5 ft. (1.5 m) gas hose (two with dual-wire feeder), 10 ft. (3 m) 4/0 feeder weld cable with lugs, 15 ft. (4.6 m) work cable with 600-amp C-clamp, and 9 ft. (2.7 m) ArcConnect control/motor cable
- .035/.045 in. V-groove drive rolls
- Quick-setup guide and video



MIGRunner Packages with Intellx Pro Feeder

951808 Deltaweld 500 MIGRunner with single-wire Intellx Pro

951826 Deltaweld 500 with Insight Core™ MIGRunner with single-wire Intellx Pro

951820 Deltaweld 500 MIGRunner with dual-wire Intellx Pro

951824 Deltaweld 500 (575 V) MIGRunner with single-wire Intellx Pro

951827 Deltaweld 500 (575 V) with Insight Core™ MIGRunner with single-wire Intellx Pro

Packages include:

- Deltaweld power source with factory-installed running gear with cable holder, gun holders and chains for gas cylinders
 - 208/230/460 V: 907785 or 907785002 on Insight Core package 575 V: 907786 or 907786002 on Insight Core package
- Intellx Pro single- OR dual-wire feeder
- 15 ft. (4.6 m) Bernard® BTB Gun 400 A (two with dual-wire feeder) with Centerfire™ consumables
- Cart accessory kit for single- or dual-wire feeders consisting of flowmeter regulator with 5 ft. (1.5 m) gas hose (two with dual-wire feeder), 10 ft. (3 m) 4/0 feeder weld cable with lugs, 15 ft. (4.6 m) work cable with 600-amp C-clamp, and 9 ft. (2.7 m) ArcConnect control/motor cable
- .035/.045 in. V-groove drive rolls
- Quick-setup guide and video



MIGRunner™ Packages with Intellx™ Elite Feeder

951949 Deltaweld 500 MIGRunner with single-wire Intellx Elite

951950 Deltaweld 500 with Insight Core™ MIGRunner with single-wire Intellx Elite

951955 Deltaweld 500 MIGRunner with dual-wire Intellx Elite

951956 Deltaweld 500 (575 V) MIGRunner with single-wire Intellx Elite

951957 Deltaweld 500 (575 V) with Insight Core™ MIGRunner with single-wire Intellx Elite

951959 Deltaweld 500 (575 V) MIGRunner with dual-wire Intellx Elite

Packages include:

- Deltaweld power source with factory-installed running gear with cable holder, gun holders and chains for gas cylinders
 - 208/230/460 V: 907785 or 907785002 on Insight Core package 575 V: 907786 or 907786002 on Insight Core package
- Intellx Elite single- OR dual-wire feeder
- 15 ft. (4.6 m) Bernard® BTB Gun 400 A (two with dual-wire feeder) with Centerfire™ consumables
- Cart accessory kit for single- or dual-wire feeders consisting of flowmeter regulator with 5 ft. (1.5 m) gas hose (two with dual-wire feeder), 10 ft. (3 m) 4/0 feeder weld cable with lugs, 15 ft. (4.6 m) work cable with 600-amp C-clamp, and 9 ft. (2.7 m) ArcConnect control/motor cable
- .035/.045 in. V-groove drive rolls
- Quick-setup guide and video



XR[™] Push-Pull Guns (ONLY for use with left-hand drive of Intellx[™] Elite bench feeders. NOT for use with ROI or Swingarc[™] configurations.)





Available in air- or water-cooled versions in multiple lengths for extended reach with trouble-free, reliable feeding.

Aluminum-series-specific tension setting ensures smooth wire feeding performance with 4000 or 5000 series aluminum wires.

Replaceable feed cable liner is designed to provide consistent arc performance. It also reduces parts cost and service time by allowing a simple means of removing and replacing liner and not the complete feed cable.

Easy-to-rotate self-seating head tube allows for better access into tight spots, providing excellent current transfer.

Isolated common knurled drive roll helps reduce wear, reducing down time and cost.

Serviceability. These guns feature a full-length hookand-loop seamed leather jacket with integrated strain reliefs for easy cable maintenance and protection. Additionally, the Aluma-Pro Plus guns feature quick connections between the control cable and electrical components (trigger, motor, potentiometer).

Specifications (Subject to change without notice.)

Model	Welding Current Rating	Wire Feed Speed	Wire Type and Diameter Capacity	Dimensions	Net Weight (Gun only)
XR-Aluma-Pro Plus (Air-cooled)	300 A at 100% duty cycle	70-900 ipm (1.8-23 m/min.) dependent on feeder used	.030–1/16 in. (0.8–1.6 mm) aluminum wire Requires gun wire kit 230708	H: 5 in. (127 mm) W: 2.5 in. (64 mm) D: 17 in. (432 mm)	2.5 lb. (1.1 kg)
XR-Aluma-Pro Plus (Water-cooled)	400 A at 100% duty cycle	70-900 ipm (1.8-23 m/min.)	to run 1/16 in. (1.6 mm) wire	H: 5 in. (127 mm) W: 2.5 in. (64 mm) D: 17 in. (432 mm)	2.9 lb. (1.3 kg)
XR-Pistol Plus (Air-cooled)	200 A at 100% duty cycle 250 A at 60% duty cycle	70-900 ipm (1.8-23 m/min.)	.030-1/16 in. (0.8-1.6 mm) aluminum wire	H: 7.375 in. (187 mm) W: 1.875 in. (48 mm)	2.2 lb. (1 kg)
XR-Pistol Plus (Water-cooled)	400 A at 100% duty cycle		Requires gun wire kit 230708 to run 1/16 in. (1.6 mm) wire	D: 10.625 in. (270 mm)	2.4 lb. (1.1 kg)

🚱 Certified by Canadian Standards Association to both the Canadian and U.S. Standards. 🔃 Conforms to European standards.

Note: XR-Aluma-Pro Plus and XR-Pistol Plus guns are only compatible with MPa Plus feeders and the left-hand drive of Intellx Elite bench feeders.



Genuine Miller® Accessories



Cart Accessory Kit 301528

Deltaweld 350/500 Running Gear 301523

Features small footprint, dualcylinder rack, chains for gas cylinders, ergo-

nomic handle design and lockable front casters with two torch holders, and storage area below.

Single-wire feeder kit for use with running gear

301523. See note below for dual-wire feeder kit.

Consists of flowmeter regulator with 5-foot (1.5 m)

gas hose, 10-foot (3 m) 4/0 feeder weld cable with

lugs, 15-foot (4.6 m) work cable with 600-amp

C-clamp, and 9-foot (2.7 m) ArcConnect control/

motor cable. Dual kit comes with an additional

Note: For dual-wire feeder kit both 301528 and

flowmeter regulator and gas hose.

301579 are required.



Stationary Handle Kit 301529

Allows easy movement and portability of the power source.



Feeder Swivel Kit 301533

For single- and dual-wire feeders. Allows feeder to mount to the top of Deltaweld.

Note: ONLY the single-wire feeder can swivel.



Hanging Bail 058435

Used for suspending feeder over work area.



ArcConnect Control/Motor Cables

280471009 9 ft. (2.7 m)

280471015 15 ft. (4.6 m)

280471025 25 ft. (7.6 m)

280471050 50 ft. (15.2 m)

280471075 75 ft. (22.9 m)

280471100 100 ft. (30.5 m)

280471150 150 ft. (45.7 m)

Connects power source directly to feeder or remote operator interface.

Note: Cables cannot be joined together to create longer lengths and extension cables are not available.



Work Sense Leads (volt sense) 300461 25 ft. (7.6 m) 300462 50 ft. (15.2 m) When connected from the back of the wire feeder to the workpiece, the work

sense lead provides accurate voltage feedback on the wire feeder display, and compensates for any voltage drop from the weld cables.

Drive Roll Kits and Guides

Select drive roll kits from chart below according to type and wire size being used. Drive roll kits include four drive rolls, necessary guides and feature an anti-wear sleeve for inlet guide.

Wire Size	V-groove for hard wire	U-groove for soft wire or soft-shelled cored wires	V-knurled for hard-shelled cored wires	U-cogged for extremely soft wire or soft-shelled cored wires (i.e., hard facing types)
.023/.025 in. (0.6 mm)	087132	_	_	_
.030 in. (0.8 mm)	046780	_	_	_
.035 in. (0.9 mm)	046781	044750	046792	_
.035 and .045 in. (0.9 and 1.2 mm)	227061*	244293**	_	_
.040 in. (1.0 mm)	191917	_	_	_
.045 in. (1.1/1.2 mm)	046782	046785	046793	083319
.052 in. (1.3/1.4 mm)	046783	046786	046794	_
1/16 in. (1.6 mm)	046784	046787	046795	046800
.068/.072 in. (1.8 mm)	_	_	_	_
5/64 in. (2.0 mm)	_	046788	046796	046801

^{*}Included with Intellx feeders. Drive roll is dual-size reversible with one .035-inch and one .045-inch groove.

Wire Guides

		1
Wire Size	Inlet Guide	Intermediate Guide
.023040 in. (0.6-1.0 mm)	221030	056206
.045052 in. (1.2-1.3 mm)	221030	056207
1/16-5/64 in. (1.6-2.0 mm)	221030	056209
5/64-1/8 in. (2.0-3.2 mm)	229919	056211

Nylon Guides for Feeding Aluminum

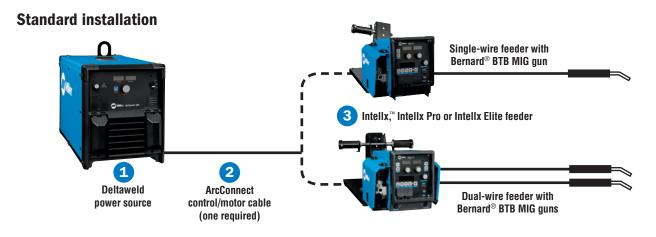
•		
Wire Size	Inlet Guide	Intermediate Guide
.035 in. (0.9 mm)	289021	289020
.047 in. (1.2 mm)	289021	289019
1/16 in. (1.6 mm)	289021	289018

Note: U-groove drive rolls are recommended when feeding aluminum wire.

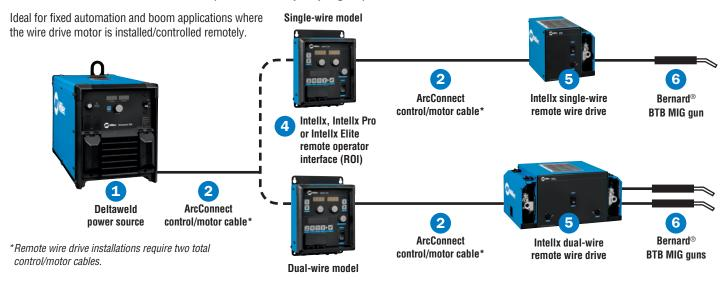


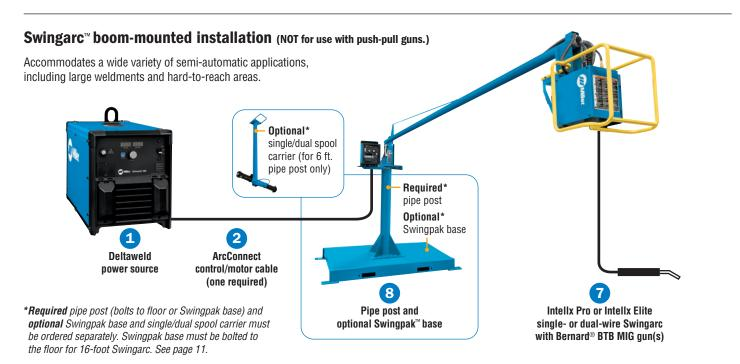
^{**}Included with aluminum packages. Drive roll is dual-size reversible with one .035-inch and one .045-inch groove which also accommodates .047-inch (3/64-inch) wire.

Typical Deltaweld® 500 System Installations



Remote wire drive installation (NOT for use with push-pull guns.)







Ordering Information Most popular models

Configure a Custom Deltaweld System (See corresponding item numbers in Typical Deltaweld Systems Installations on page 10.) See page 12 for Deltaweld Packages.

Power Source	Stock No.	Description		Qty.	Price		
Deltaweld® 500	907785 ◀	With ArcConnect and meters					
208/230/460 V	907785001	With ArcConnect, meters and 14-pin receptacle					
	907785002	With ArcConnect, meters and Insight Core					
	907785003	With ArcConnect, meters, 14-pin receptacle and Insight Co	ore				
Deltaweld® 500	907786 ◀	With ArcConnect and meters					
575 V	907786001	With ArcConnect, meters and 14-pin receptacle					
	907786002	With ArcConnect, meters and Insight Core					
	907786003	With ArcConnect, meters, 14-pin receptacle and Insight Co	ore ————————————————————————————————————				
Cables and Leads							
ArcConnect Control/Motor Cables		See page 9 for available lengths					
Vork Sense Leads (volt sense)		See page 9 for available lengths					
eeder, ROI and Swingarc							
3 Intellx™ Bench-Style	951783	Single-wire feeder with Bernard BTB Gun 300 A					
Wire Feeders	951815	Dual-wire feeder with two Bernard BTB Gun 300 A					
			With Centerfire™				
Intellx Pro Bench-Style	951784 ◀	Single-wire feeder with Bernard BTB Gun 300 A	consumables and				
Wire Feeders	951816	Dual-wire feeder with two Bernard BTB Gun 300 A	.035/.045 in. V-groove				
Intally Elite Danah CtI-	051041	Cingle wire feeder with Dayneyd DTD Com 400 A	drive rolls		-		
Intellx Elite Bench-Style Wire Feeders	951941 951942	Single-wire feeder with Bernard BTB Gun 400 A Dual-wire feeder with two Bernard BTB Gun 400 A					
AAIIC I GENGI2	301344	Dual-wire leeder with two belliatu bib duit 400 A					
Intellx Remote Operator	301548	Control box for single-wire drive assembly					
Interface (ROI)	301551	Control box for dual-wire drive assembly					
Intellx Pro Remote	301552	Control box for single-wire drive assembly					
Operator Interface (ROI)	301553	Control box for dual-wire drive assembly					
Intellx Elite Remote	301606	Control box for single-wire drive assembly					
Operator Interface (ROI)	301607	Control box for dual-wire drive assembly					
Intellx Remote Wire Drive	301554	Single-wire drive assembly					
	301555	Dual-wire drive assembly					
6 Bernard BTB Gun 300 A	Q3015AE8XMC	300 A, 15 ft. (4.6 m) with Centerfire™ consumables					
Bernard BTB Gun 400 A	Q4015AE8EMC	400 A, 15 ft. (4.6 m) with Centerfire™ consumables					
	Q4015AE4EMA	400 A, 15 ft. (4.6 m) with AccuLock™ consumables					
(R™ Push-Pull Guns		ONLY for use with Intellx Elite bench feeders.					
		NOT for use with ROI or Swingarc configurations. See pag	e 8				
ntellx Pro Swingarc™	951804	12 ft. single-wire model with Bernard BTB Gun 300 A					
Boom-Mounted	951806	16 ft. single-wire model with Bernard BTB Gun 300 A	With Centerfire™				
Wire Feeders	951805	12 ft. dual-wire model with two Bernard BTB Gun 300 A	consumables and				
Intellx Elite Swingarc™	951943	12 ft. single-wire model with Bernard BTB Gun 400 A	.035/.045 in. V-groove drive rolls				
Boom-Mounted	951944	16 ft. single-wire model with Bernard BTB Gun 400 A	unve rons				
Wire Feeders	951945	12 ft. dual-wire model with two Bernard BTB Gun 400 A					
8 Pipe Post	149838	4 ft. pipe post. Required for mounting Swingarc booms					
Swingpak™ Base	149839 183997	6 ft. pipe post. Required for mounting Swingarc booms Optional mounting platform for pipe post					
	103331	Optional mounting platform for pipe post					
ccessories	004500	F. D. H					
Deltaweld Running Gear	301523	For Deltaweld 350/500		-			
Cart Accessory Kit		For single- or dual-wire bench feeders. See page 9					
Stationary Handle Kit	301529						
eeder Swivel Kit	301533	For single- and dual-wire feeders. Only single feeder can s	vivel				
Single/Dual Spool Carrier	300352	Optional spool carrier for 6 ft. pipe post					
Boom Retrofit Kits	301470	Single boom. Retrofits Deltaweld onto 70 Series Swingarc	м				
	301471	Dual boom. Retrofits Deltaweld onto 70 Series Swingarc™					

Date: Total Quoted Price:



Ordering Information Most popular models

Deltaweld® 500 Packages	Stock No.	Description	Qty.	Price
Deltaweld 500 MIGRunner™ with Single-Wire Intellx™ Deltaweld 500 MIGRunner with Dual-Wire Intellx	951814 951819	Includes Deltaweld 500 power source (907785), single- or dual-wire Intellx feeder with Bernard® BTB Gun 400 A (two with dual-wire feeder) and Centerfire™ consumables. See page 7 for complete package description		
Deltaweld 500 MIGRunner with Single-Wire Intellx Pro Deltaweld 500 w/Insight Core™ MIGRunner with Single-Wire Intellx Pro Deltaweld 500 MIGRunner	951808 ◀ 951826 951820	Includes Deltaweld 500 power source (907785 or 907785002 on Insight Core package), single- or dual-wire Intellx Pro feeder with Bernard® BTB Gun 400 A (two with dual-wire feeder) and Centerfire™ consumables. See page 7 for complete package description		
with Dual-Wire Intellx Pro Deltaweld 500 MIGRunner with Single-Wire Intellx Elite Deltaweld 500 w/Insight Core MIGRunner and Single-Wire Intellx Elite Deltaweld 500 MIGRunner with Dual-Wire Intellx Elite	951949 951950 951955	Includes Deltaweld 500 power source (907785 or 907785002 on Insight Core package), single- or dual-wire Intellx Elite feeder with Bernard® BTB Gun 400 A (two with dual-wire feeder) and Centerfire™ consumables. See page 7 for complete package description		
Deltaweld 500 w/Insight Core, Running Gear, and Cart Accessory Kit	907800	Same as above, but without wire feeder and MIG gun (see options on page 11). If ordering a dual-wire feeder, also order accessory kit (301579)		
Deltaweld 500 (575 V) MIGRunner with Single-Wire Intellx Pro Deltaweld 500 (575 V) w/Insight Core™ MIGRunner with Single-Wire Intellx Pro	951824 ◀ 951827	Includes Deltaweld 500 (575 V) power source (907786 or 907786002 on Insight Core package), single-wire Intellx Pro feeder with Bernard® BTB Gun 400 A and Centerfire™ consumables. See page 7 for complete package description		
Deltaweld 500 (575 V) MIGRunner with Single-Wire Intellx Elite Deltaweld 500 (575 V) w/Insight Core MIGRunner and Single-Wire Intellx Elite Deltaweld 500 (575 V) MIGRunner	951956 951957 951959	Includes Deltaweld 500 (575 V) power source (907786 or 907786002 on Insight Core package), single- or dual-wire Intellx Elite feeder with Bernard® BTB Gun 400 A (two with dual-wire feeder) and Centerfire™ consumables. See page 7 for complete package description		
with Dual-Wire Intellx Elite Deltaweld 500 (575 V) w/Insight Core, Running Gear, and Cart Accessory Kit	907801	Same as above, but without wire feeder and MIG gun (see options on page 11). If ordering a dual-wire feeder, also order accessory kit (301579)		

Date: Total Quoted Price:

Distributed by:

